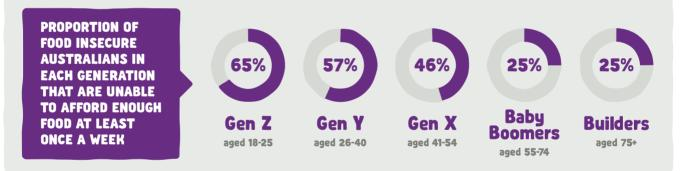
## FOODBANK MUNGER REPORT 2020 QUEENSLAND

## FOOD INSECURITY IN THE TIME OF COVID-19

### COVID-19 HAS INCREASED THE DEMAND FOR FOOD RELIEF IN QUEENSLAND



#### YOUNG PEOPLE ARE BEING HARDEST HIT BY THE IMPACT OF COVID-19



THREE IN TEN QUEENSLANDERS NOW EXPERIENCING FOOD INSECURITY HAD NOT GONE HUNGRY BEFORE THE PANDEMIC

#### CHARITIES HAVE SEEN TWO NEW FOOD INSECURE GROUPS EMERGING AS A RESULT OF THE PANDEMIC





CHARITIES ARE SEEING DEMAND FOR FOOD RELIEF BECOME ERRATIC AND UNPREDICTABLE, BUT OVERALL NUMBERS ARE UP BY AN AVERAGE OF 47%



**TOP 3 BARRIERS TO** 

FROM A CHARITY

SEEKING FOOD RELIEF

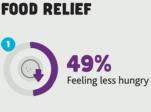
#### FOOD RELIEF IS EVEN MORE CRUCIAL IN TIMES OF CRISIS

TOP 3 BENEFITS

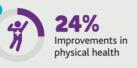
**OF RECEIVING** 



47% OF FOOD INSECURE QUEENSLANDERS HAVE ACCESSED FOOD RELIEF SINCE COVID-19 WAS DECLARED A GLOBAL PANDEMIC









**47%** There might be people who need assistance more than me



**38%** Embarrassment (afraid of what people around me will think)

# 3

**37%** Shame (afraid of feeling inadequate and dependent on charity)

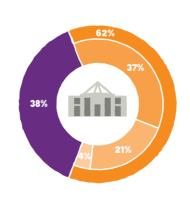
### **GOVERNMENT ASSISTANCE IS PROVIDING TEMPORARY RELIEF**

Of those who are in need of government assistance:

38% suggest government assistance has helped their situation



62% are not receiving the assistance they need (37% needed additional assistance, 21% were ineligible, 4% found it too difficult)





ALMOST 45% OF FOOD INSECURE QUEENSLAND RESIDENTS DON'T KNOW HOW THEY WILL COPE OR EXPECT THEY WON'T COPE AT ALL WHEN THE ADDITIONAL GOVERNMENT SUPPORT IS WITHDRAWN



#### FOODBANK IS THE LEADING PROVIDER OF VITAL FOOD AND GROCERIES TO FOOD RELIEF CHARITIES AROUND AUSTRALIA

#### METHODOLOGY

Data for this infographic has been sourced from:

- Survey of 1,001 Australians who experienced food insecurity in the last 12 months. In field June/July 2020.
- Nine phone interviews conducted with charity representatives and Australians
  experiencing food insecurity in August 2020.

Five pulse surveys conducted amongst charities registered with Foodbank (averaging 500 respondents per survey) conducted monthly between April and September 2020.

Research and infographic design by:



mccrindle.com.au